108LMX & 108LMXT

750 VA 15-5,000 Hz 1Ø → 0 - 338 V_{L-N} 2Ø → 0 - 600 V_{L-L}

Standard Features:

- Advanced Linear Amplifiers Provide Very Low Voltage Distortion, no Switching Noise, Fast Voltage and Current Slew Rates, Exceptionally Low Output Impedance and High Peak Current Capability
- Single or Split phase selectable output from front panel or bus command
- 15 to 5,000 Hz. Full Power Bandwidth Operation – 5Hz to 50KHz small signal bandwidth, 3dB at 10% of full voltage
- Precision Voltage Programming – 0.05% with Continuous Self-Calibration (CSC) engaged
- True-RMS Metering of Volts, Amps, and
 Power
- Color touch screen front panel operation
- LAN (LXI), USB, GPIB and RS-232 Interfaces
- Arbitrary Waveforms
- Transients for Static and Dynamic Test Applications
- Programmable Output Impedance
- Harmonic Analysis and Waveform
 Synthesis
- PPSC Manager Windows 10 Software
- Embedded Web server

10 or 20 – Linear AC Power Source



Model 108LMX

As one of the lower power members of Pacific Power's LMX-Series popular family of high performance Linear AC Power Sources, the 108LMX offers the same low output voltage noise and distortion, ease of installation, and high AC waveform fidelity as found in all of Pacific Power's Linear AC Power Sources. Control and operational features provide a high degree of versatility and ease of use for applications ranging from simple, manually controlled frequency conversion to harmonic testing and sophisticated programmable transient simulation.

ACTEST POWER

All 108LMX models are equipped with a powerful micro-controller with the ability to operate as a fully integrated test system. This enables a variety of power conditions and transients to be applied to the device under test while metering and analyzing all output performance parameters. For higher power requirements, refer to the complete LMX series catalog.

FREQUENCY/ VOLTAGE CONVERSION

The 108LMX is an excellent source of stable AC Voltage over the frequency range of 15 to 5,000 Hz. The output frequency is quartz-crystal stabilized. Output voltages up to 135VL-N in single phase mode and up to 270VL-L in split phase mode are available on the 108LMX model and up to 600VL-L in split phase mode on the 108LMXT model.

PHASE CONVERSION

With the ability to provide two phase output, the 108LMX is a good choice to convert one-phase line voltage into precisely controlled split (two-phase) output power.



108LMX Models Output Ratings

				Output Voltage Max³ (I-n/I-I)				Output Current⁴ (A _{rms})			
				Transformer			Transformer				
MODEL	Rated Power (VA) ¹	Output Form ²	Direct	Ratio 1.5:1	Ratio 2.0:1	Ratio 2.5:1	Direct	Ratio 1.5:1	Ratio 2.0:1	Ratio 2.5:1	
108LMX	750	1/2	0-135/270	n/a	n/a	n/a	6/3	n/a	n/a	n/a	
108LMXT	750	1/2	0-135/270	0-202/404	0-270/540	0-338/600	6/3	4/2	3/1.5	2.4/1.2	

Notes:

FREQUENCY CONVERSION

1. Rated output power is based on a combination of output voltage, current and load power factor. Values stated represent the rated capabilities of a given model. Consult factory for assistance in determining specific unit capabilities as they might apply to your application.

2. All single phase units are operable with dual voltage ranges as listed. Output voltage ranges and 10/20 conversions are selected by front panel or bus command.

3. Output voltage ranges listed are for standard units. VMAX is achievable with nominal input voltage at full load.

4. Current ratings at 125 V_{RMS} output. Current may vary with power factor.









MANUFACTURING

CUSTOM



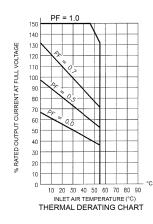
108LMX & 108LMXT

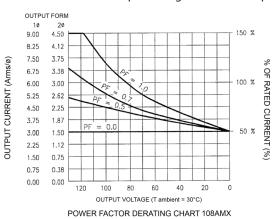
LMX Power Source Specifications (PF = 1.0, V_{out} > 25% F.S.) **Line Regulation Output Distortion (VTHD) Ripple & Noise Output Frequency** Load Regulation¹ **Response Time** Full Power 5 µsec typ. For **Direct Coupled Ranges:** 15~450 Hz: < 0.1% 0.1% max for a 15-5,000 Hz Direct Coupled step load change. 0.25% 15 to 2,000 Hz. 450~5000 Hz: < f x 0.076% + < 50 mVrms 45-5,000 Hz Transformer ±10% line change Small signal bandwidth = 5 0.50% 2,000 to 5,000 Hz. 0.07% (f in kHz) Hz to 50 KHz Coupled

Note 1: Improves to less than 0.05% with external sense and CSC mode enabled. For transformer coupled voltage ranges, load regulation by step-up ratio is: 1.5:1 - 2%, 2.0:1 - 4%, 2.5:1 - 5%. Improves to < 0.1% with external sense and CSC mode enabled.

Thermal and Load Power Factor Rating Curves

Rated Continuous Load Current as a Function of Ambient Temperature and Power Factor and Output Voltage at Nominal Input Line.






THERMAL RATING -AC CURRENT RMS

OUTPUT VOLTAGE-AC VOLTS RMS

Short term overloads to 150% of rated current are permitted. Operating time before thermal shutdown or circuit breaker trip varies from seconds to several minutes depending upon line and temperature conditions.

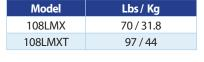
AC Input Power Requirements (47-63 Hz)						
Input Voltage:	100 Vac±10%	110 Vac ± 10%	120 Vac ± 10%	200 or 208 Vac \pm 10%	220, 230 or 240 Vac \pm 10%	
AC Input Current:	17 Arms	16 Arms	15 Arms	9 Arms	8 Arms	
Recommended Input Service:	25 A	25 A	25 A	25 A	15 A	

Chassis Dimensions and Weights



Ordering Information

Model	T Option Ratio	AC Input Voltage	Options	
108LMX	n/a	Specify: 100, 110, 120,	PPSC Test Manager SW License	
108LMXT	1.5:1 or 2.0:1 or 2.5:1	200, 208, 220, 230 or 240	Avionics or IEC Test Sequences	



Order Example:

- 108LMXT, T= 2.0:1, V_{IN}: 120VAC 750VA, 1-Phase, AC Power Source with optional transformer
- 2.0:1 Transformer Ratio
- 120VAC, 1 Phase Input Voltage .



Irvine, CA 92614 USA Phone: +1 949.251.1800 Fax: +1 949.756.0756 Toll Free: 800.854.2433 E-mail: sales@pacificpower.com Web: www.pacificpower.com

© 2020 Pacific Power Source, Inc. Subject to change without notice. DS108LMX 1221